FloridaPALM

Planning, Accounting, and Ledger Management





SEGMENT III DESIGN WORKSHOPS

APRIL 3, 2024





Agenda

- Welcome and Introductions
 - Housekeeping
- Design Phase Overview
- Customers and AR in Florida PALM
- Business Process Overview
- Set Up and Maintain Customer
- Enter and Maintain Receivables
- Deposit and Apply Receipts
- ▶ Tools
- Agency Configuration Workbook
- Wrap Up



Design Phase Overview

Florida PALM Design Phase

Click a meeting icon to access details and materials including business process narratives & flows.



PALMcast



For more information, listen to Episode #11: The Design Phase



CUSTOMERS AND AR IN FLORIDA PALM

EXPLORE CHANGE!



Customers and AR in Florida PALM

- Examples of possible uses for Customer/AR processes in Florida PALM
 - Tracking a detailed AR balance to a Customer
 - Tracking Grant Draws
 - Returned Item/Debit Memo



Customers and AR in Florida PALM

When Not to Use Customers and AR:	Why:
Billing/Collections	Functionality is not being implemented at Financials Wave.
Deferred revenues where revenue is earned and recorded based on an event.	Automated functionality is not being implemented at Financials Wave. Manual process to manage in the AR module.
Generic customers	Summary level activity should be captured in the GL or IU modules. AR module expects deposit to match detailed AR in the process.
High volume Customer Refunds	Manual process in the AR module.
Inter/IntraUnit transactions	Best practice is to process in the IU module.
Debt where cash is received in an agency's Clearing, Revolving or Other Bank Account outside of the State Treasury.	Florida PALM is not receiving or processing the bank activity for these types of bank accounts.







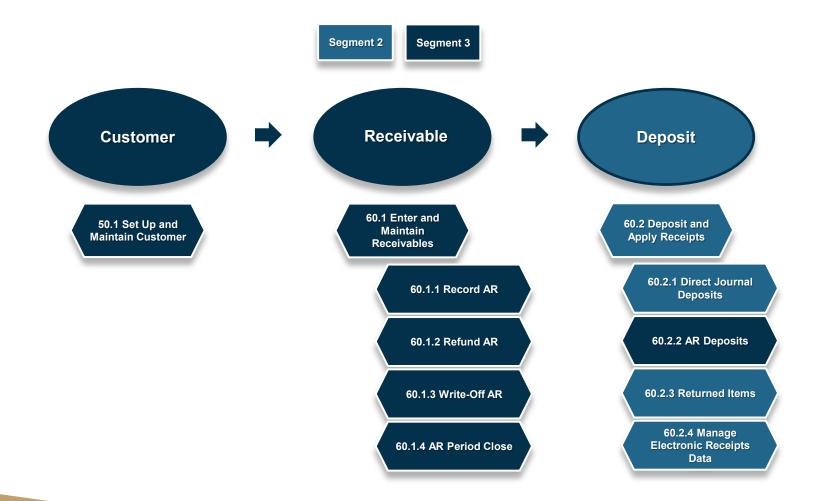
BUSINESS PROCESS OVERVIEW

BUSINESS PROCESS



BUSINESS PROCESS OVERVIEW

Process Impacts



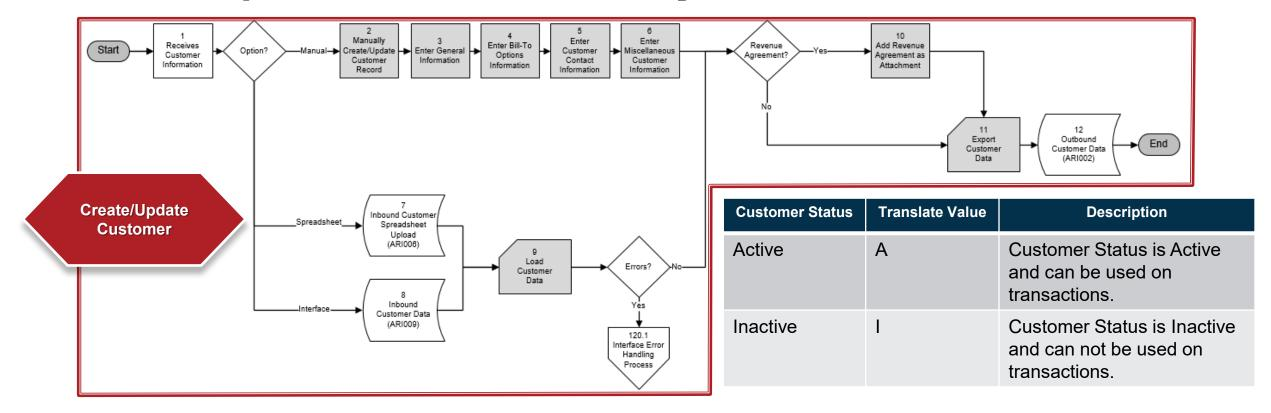


SET UP AND MAINTAIN CUSTOMER



Set Up and Maintain Customer 50.1

Create/Update Customer Lifecycle



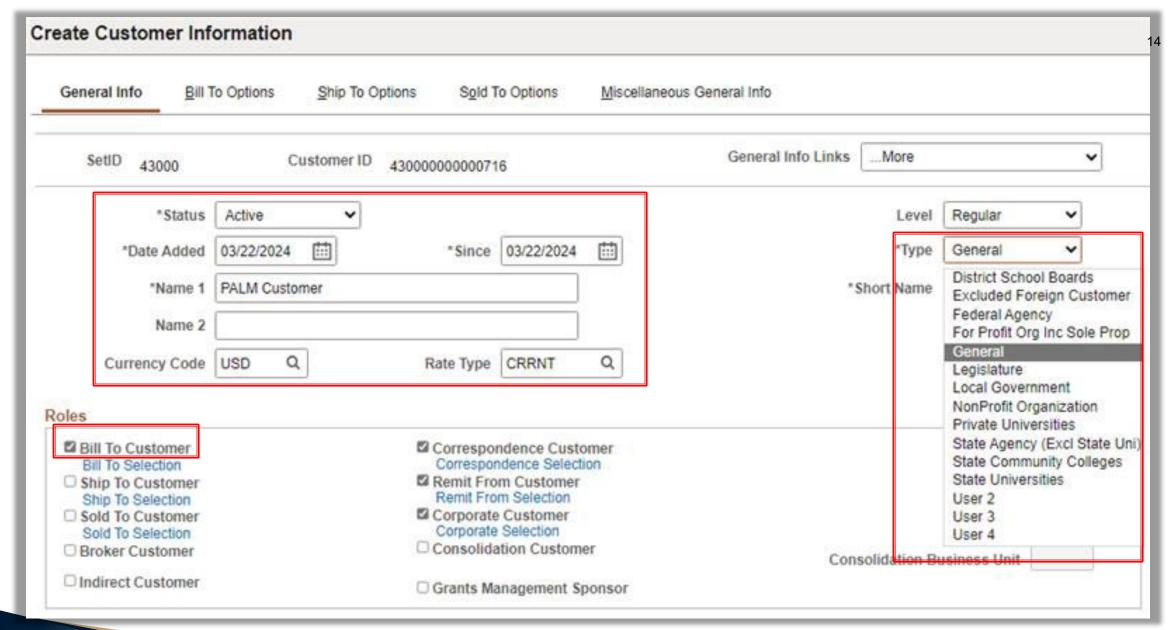


Interfaces and Reports Customer Structure

Customer Header (Record Code 1) Bill to Customer **Customer Phone** Customer Customer Customer **Customer Contact** Option **Address Detail** Contact Correspondence **Numbers** (Record Code 4) (Record Code 5) (Record Code 2) (Record Code 3) (Record Code 6) (Record Code 7) Cust. Add. Detail Number 1 (Record Code 3) Cust. Add. Detail Number 2 (Record Code 3)



Florida PALM





Idress Location	ons				QII	< 1 of 1 🗸 🔾	> View
*Locati Descripti			Bill To Ship To Sold To	Primary Primary Primary	☐ Broke ☐ Indire ☐ Corre		
			RFID Enabled	VAT	Default \	VAT Service Treatment Set	nb
Address Det	ails				Q I K	< 1 of 1 ♥ >	> View All
*Effective Date Tax Code Physical Nature Alternate Name 1	03/22/2024	~	*Status Language Code Where Performed Alternate Name 2	Active English	~		+ -
(USA Q United States 123 Main St.]	View Phone Informa	tion		
City County State	Tallahassee FL Q Florida	□ In	City Limit Postal 31020				



General Info B	iill To Options Ship To Options Sold T	To Options <u>M</u> iscellaneous General	Info	
SetID 43000	Customer ID 430000000000	718 PALM Customer		
Customer Bill To Op	otions		Q K (1 of 1 V) >	l View
	*Effective Date 03/22/2024		*Status Active	+ -
	Currency Code USD		Rate Type CRRNT	
Responsibilities	Credit Analyst CREDIT Q AR Specialist AR01 Q Billing Specialist Q		Collector COLLECT Q Bill Inquiry Phone Q Billing Authority Q	
Payment Terms			Payment Predictor Options	
	Payment Terms ID Q		☐ Partial Payment Switch ☐ Payment Predictor Hold	
	Description Discount Grace Days	Due Grace Days	Method Q	
Payment Plan Opti	ions			
Maximum Install		~		
Minimum Source	Balance Default Processing Fe	· ·		



Set Up and Maintain Customer 50.1 Interfaces, Conversion and Reports

- Key Interfaces
 - ARI009 Inbound Customer Data
 - ARI006 Inbound Customer Spreadsheet Upload
 - ARI002 Outbound Customer Data
- Key Conversion
 - ARC001 Customers
- Key Reports
 - Met by Data Warehouse reporting



ARI009 – Inbound Customer Data

What information is

transmitted?

do I need this?

who runs?

When

should this interface file be sent?

Which

run control parameters are used?



Agencies can interface Customer Data maintained in their Agency Business System



Once the
Customer Data is
recorded in
Florida PALM,
agencies can
maintain their
customer
information for
tracking
receivables and
revenues



AutomaticBatchScheduler



- DailyAs need
- As needed (Ad hoc)



Florida PALM
Planning, Accounting, and Ledger Management



What information is transmitted?

do I need this?

who runs?

When

should this interface file be sent?



run control parameters are used?



Agencies can spreadsheet upload Customer Data



Once the
Customer Data is
recorded in
Florida PALM,
agencies can
maintain their
customer
information for
tracking
receivables and
revenues



Agency Customer Maintainer



 As needed (Ad hoc)







ARI002 – Outbound Customer Data

What information is

transmitted?

do I need this?

who runs?

When

should this interface file be sent?

Which

run control parameters are used?



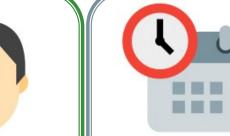
Outbound
Interface will
provide
FACTS and
agencies
customer
details.



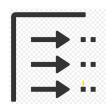
Once the
Customer Data is
recorded in
Florida PALM,
agencies can
maintain their
customer
information for
tracking
receivables and
revenues



Automatic
Batch
Scheduler



- Daily
- As needed (Ad hoc)



- As of Date
- Delta or Full File





Set Up and Maintain Customer 50.1 Customer Conversion

Source:

- FLAIR Customer Records; or
- Agency Business System

Bridge:

 The legacy Agency Customer ID will be recorded in Florida PALM

Active Records:

- Current AR balance
- The agency expects deposit transactions or AR activities to continue
- Overdue AR that have been referred to collections

Key Information:

Customer ID, Name, Address(es),
 Type, Customer Status







SET UP AND MAINTAIN CUSTOMER

KNOWLEDGE CENTER

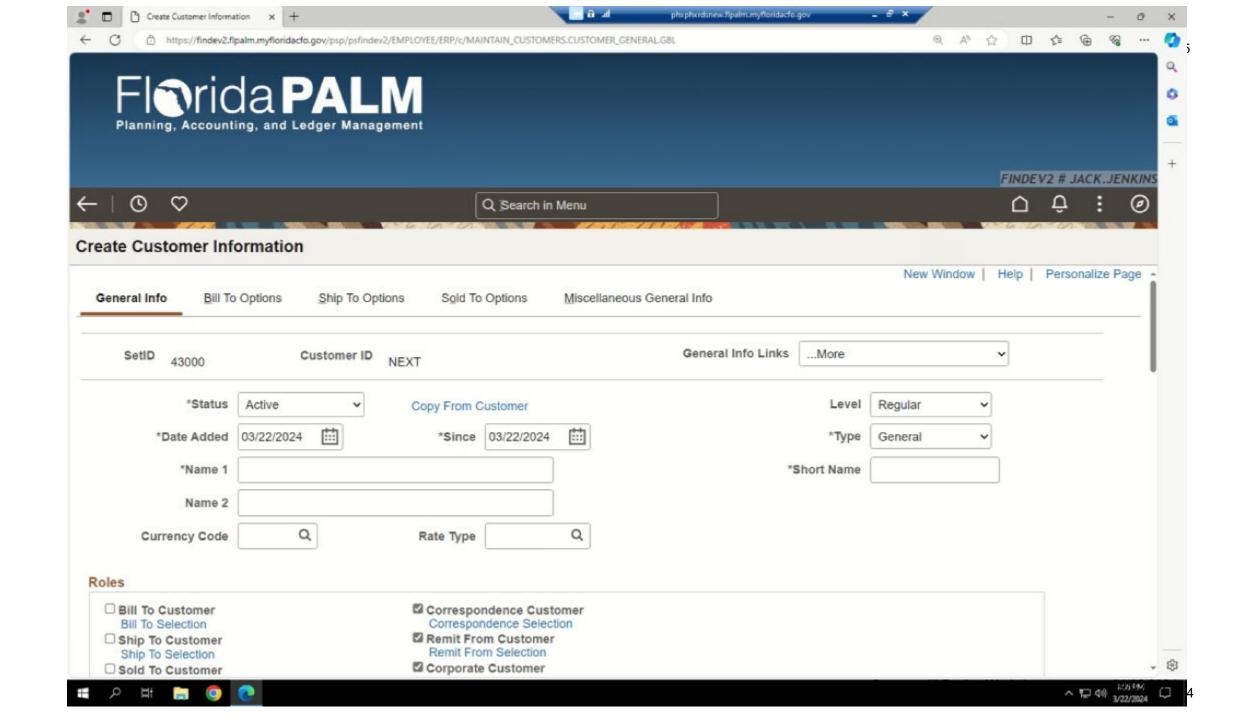
FLORIDA PALM KNOWLEDGE CENTER HOME (DOCUMENT360.10)



SET UP AND MAINTAIN CUSTOMER

CREATE CUSTOMER DEMO





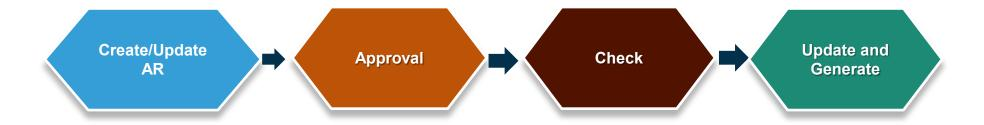




ENTER AND MAINTAIN RECEIVABLES

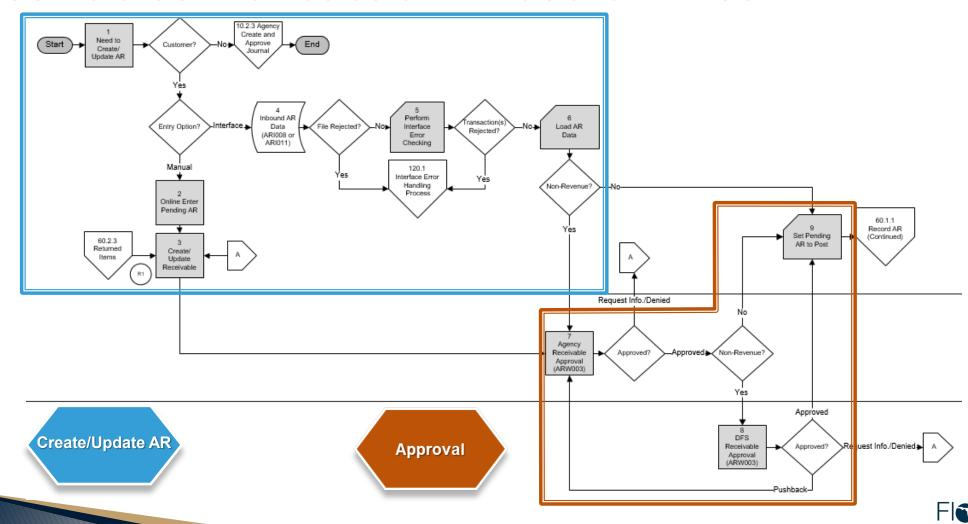


Enter and Maintain Receivables 60.1 Record AR Lifecycle



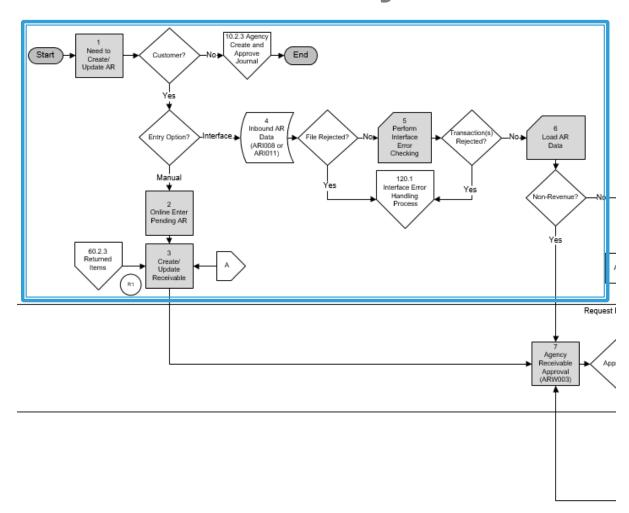


Receivables Transaction - Record AR 60.1.1





Receivables Transaction Lifecycle - Record AR

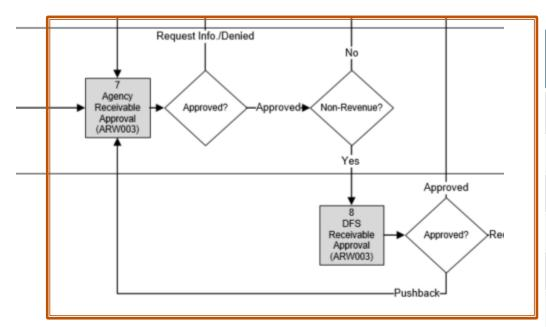




Create/Update AR



Receivables Transaction Lifecycle - Record AR



Event	Status	Translate Value	Email Notification (Yes/No)	Worklist Notification (Yes/No)
Initial - Item is Incomplete	Initial	I	No	No
Route for Approval	In Process	Р	No	Yes
On Final Denial	Denied	D	Yes	Yes
On Final Approval	Approved	Α	No	Yes
On Pushback	In Process	В	Yes	Yes
Request for Information	On Hold	Н	Yes	Yes

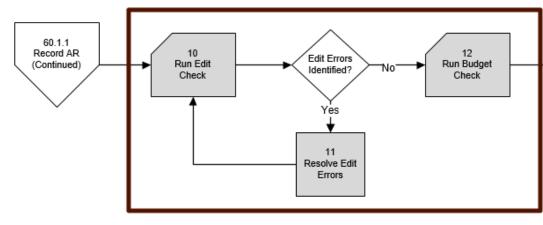
Approval

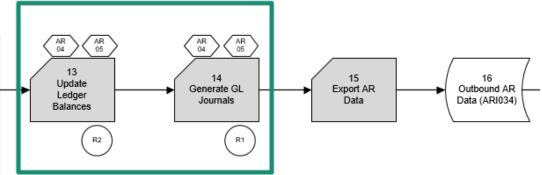




Receivables Transaction Lifecycle - Record AR

Pending Item Posted Flag	Translate Value	Description
Yes	Υ	Pending item has been posted to a customer account.
No	N	Pending item has failed or has not yet been processed by batch job.





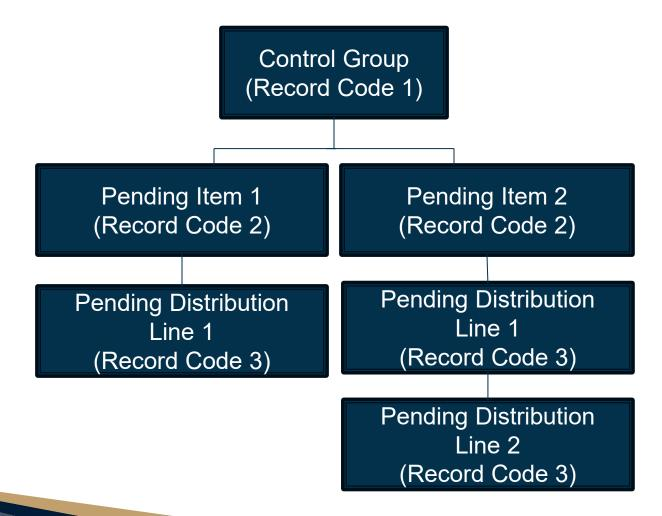
	Item Status	Translate Value	Description
l	Open	0	AR Item has an open balance where payment(s) need to be applied.
	Closed	С	Item balance is zero.



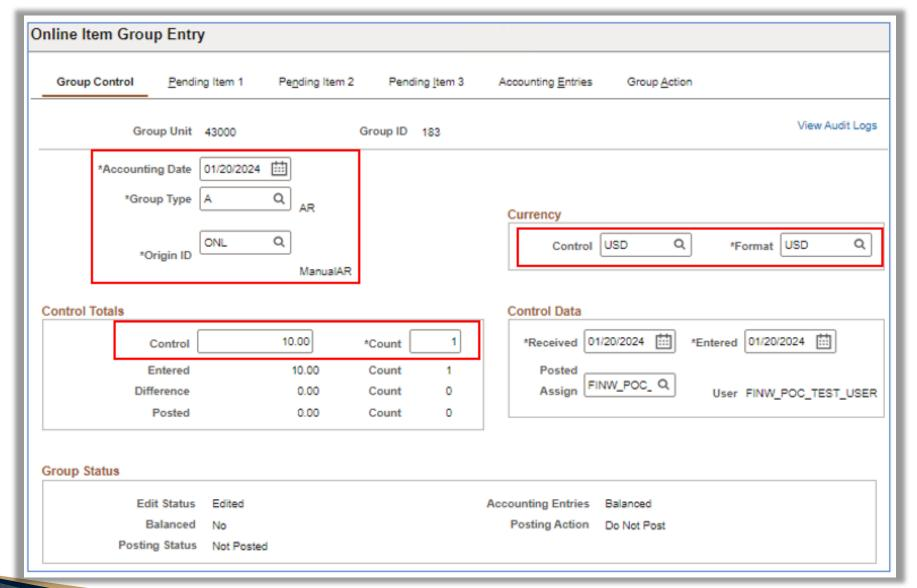




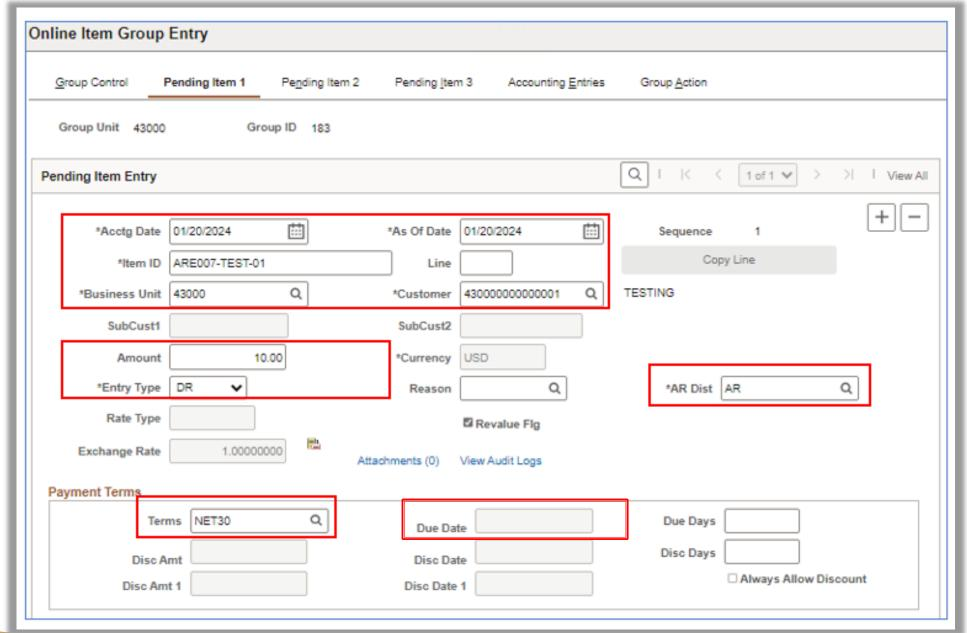
Interfaces and Reports Item Structure – AR Data



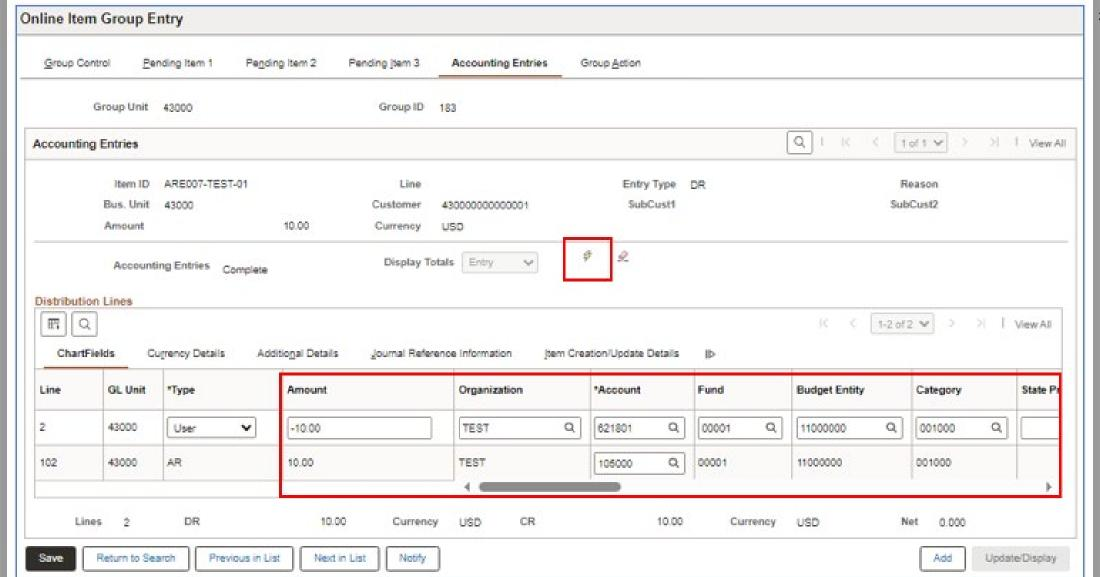


















Enter and Maintain Receivables 60.1 Interfaces, Conversion and Reports – Record AR

- Key Interfaces
 - ARI011 Inbound AR Data
 - ARI008 Inbound AR Spreadsheet Upload
 - ARI034 Outbound AR Data
- Key Conversion
 - ARC002 Open Accounts Receivables
- Key Reports
 - ARR025 AR Data Report



ARI011 – Inbound AR Data

What information is transmitted?



who runs?

When

should this interface file be sent?

Which

run control parameters are used?



Agencies can interface AR Data maintained in their Agency Business System



Agencies can maintain their Item information for tracking receivables, revenues & customer balances



Automatic
 Batch
 Scheduler



- Daily
- As needed (Ad hoc)



N/A





ARI008 – Inbound AR Spreadsheet Upload

What information is

transmitted?

Why do I need this?

who runs?

When

should this interface file be sent?



run control parameters are used?



Agencies can spreadsheet upload AR Data.

23

Agencies can maintain their Item information for tracking receivables, revenues & customer balances



Agency AR Item
Spreadsheet
Upload
Processor



As needed (Ad hoc)







ARI034 – Outbound AR Data

What information is transmitted?

Why do I need this?

who runs?

When

should this interface file be sent?

Which

run control parameters are used?



Provides agency business systems created or updated AR Data.



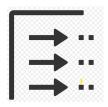
Agencies can maintain their Item information for tracking receivables, revenues & customer balances



Automatic Batch Scheduler



Daily



- As of Date
- Delta or Full File
- Item Status





Enter and Maintain Receivables 60.1 Open AR Conversion

Source:

- FLAIR
- ABS

Bridge:

 The legacy detail receivable balance to the Florida PALM detail receivable balance per Customer and Item

Active Records:

- Have an open AR balance
- Expects AR activities to continue

Key Information:

Customer ID, Item ID, Amount,
 Payment Terms/Due Date



ARR025 – AR Data Report

What

information is available?



Provides Account Receivable data from creation to closure in Florida PALM for agency use and analysis.

Why

do I need this report?



Agencies can analyze and monitor AR data, including items and customer payments throughout the AR lifecycle.

Who

runs and uses this information?



- Agency Deposit Reporter
- Agency AR Item Approver
- Agency AR
 Item Processor
- DFS AR Audit Approver

When

should I run this report?



- Daily
- As needed (Ad hoc)



report(s) were previously used?



N/A



ARR025 – AR Data Report

Key Considerations

- As items go through the lifecycle, additional fields will be populated in the report. (i.e., Pending Item, Item, Item Activity, Item Accounting).
- Once payment application occurs on an item, the associated deposit/payment information will be available on the report.
- Only 2 selection parameters are required but there are additional optional fields to help focus your selection of data.

Parameter	Description	Required/Optional
Business Unit	Business Unit prompt with security	Required
Accounting Date	From and To date range	Required
Approval Status	Displays the approval status of the pending item.	Optional
Customer ID	Customer Identification	Optional
ChartField Values	Provides the basic structure to segregate and categorize transactional and budget data.	Optional







ENTER AND MAINTAIN RECEIVABLES

KNOWLEDGE CENTER

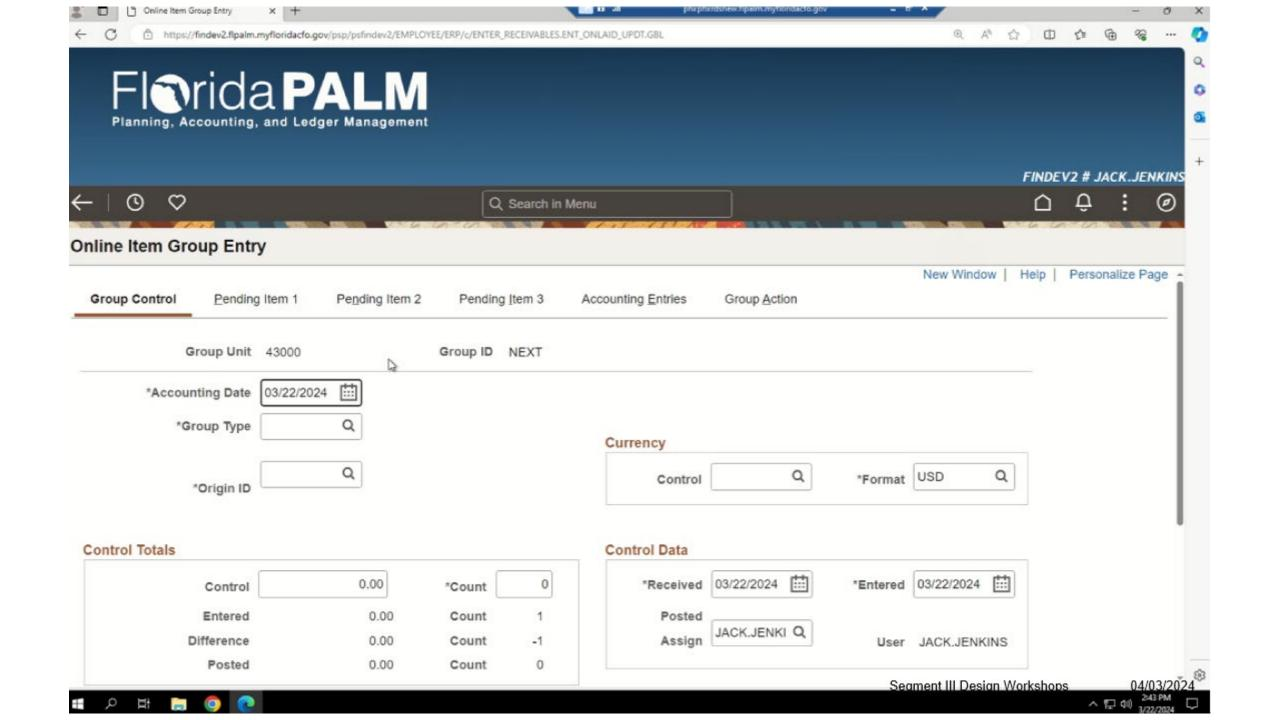
FLORIDA PALM KNOWLEDGE CENTER HOME (DOCUMENT360.10)



ENTER AND MAINTAIN RECEIVABLES

CREATE AR DEMO

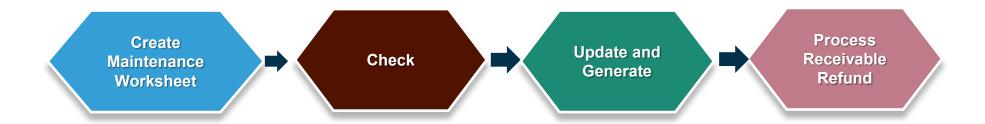






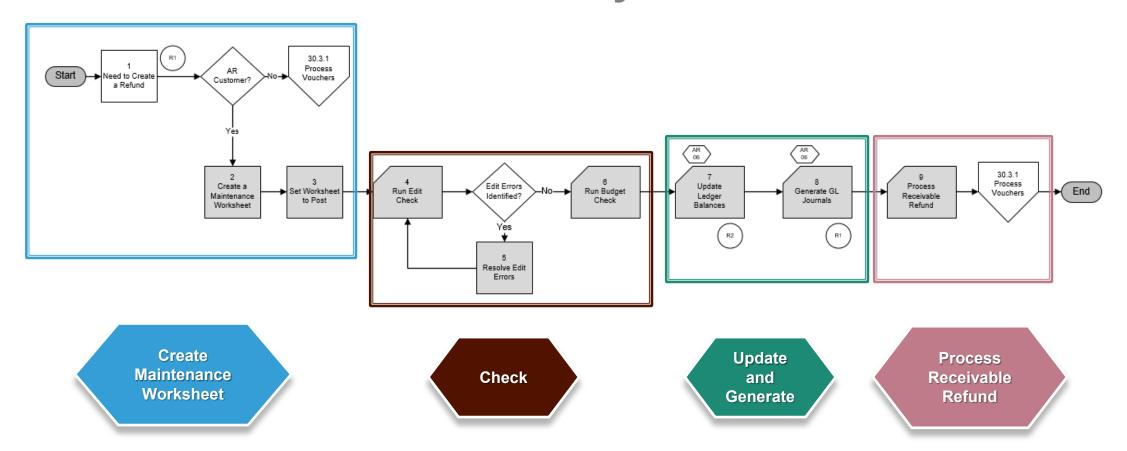


Receivables Transaction Lifecycle - Refund AR 60.1.2

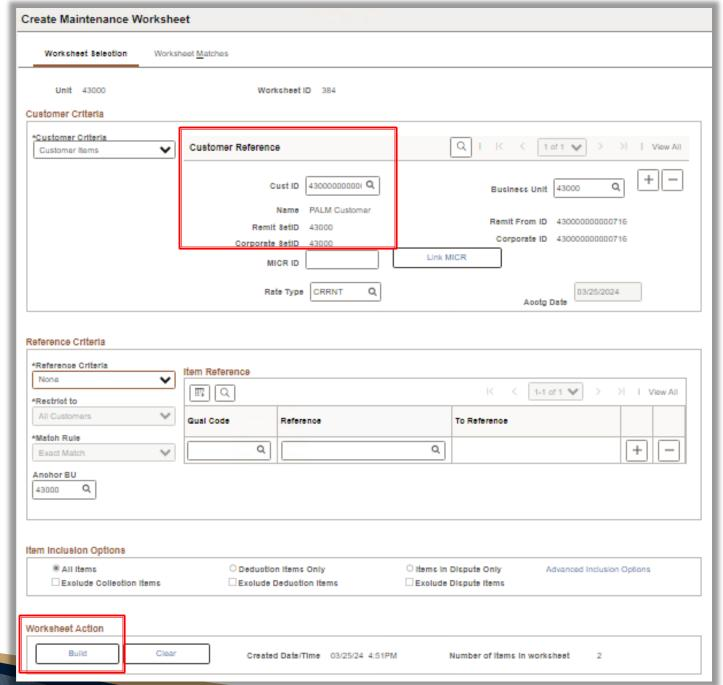




Receivables Transaction Lifecycle - Refund AR 60.1.2

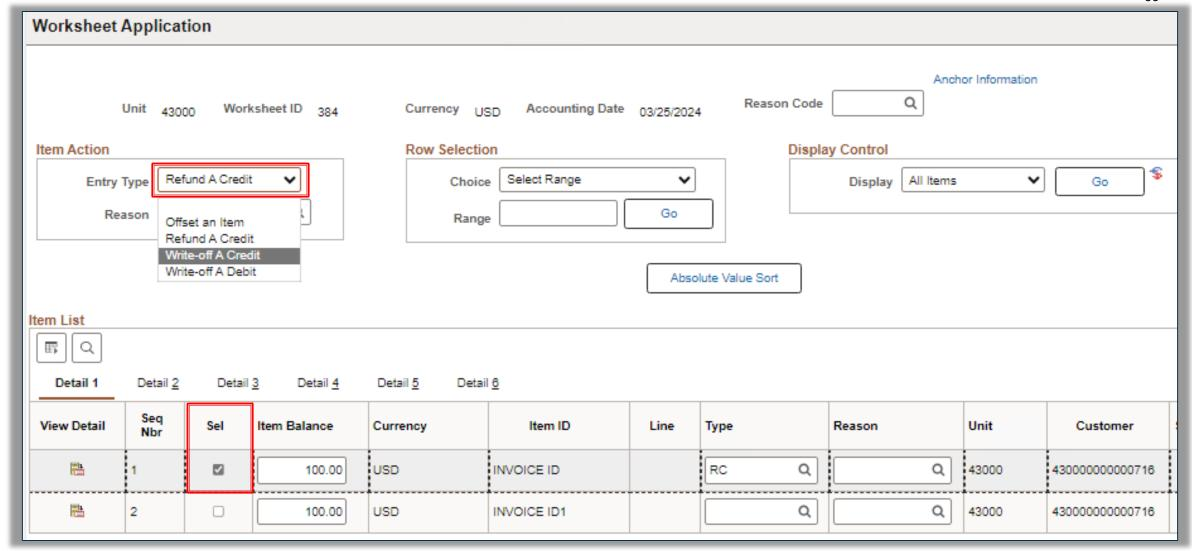




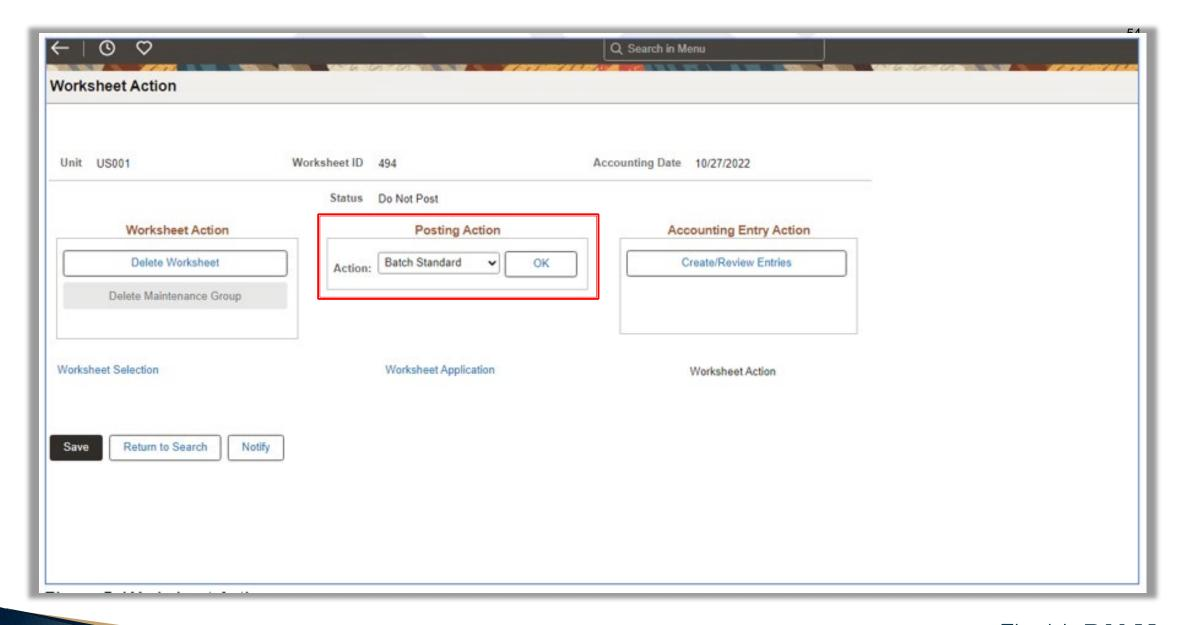














Enter and Maintain Receivables 60.1 Interfaces and Reports – Refund AR

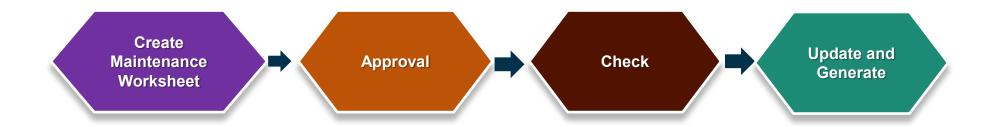
- Key Interfaces
 - N/A
- Key Reports
 - ARR025 AR Data Report







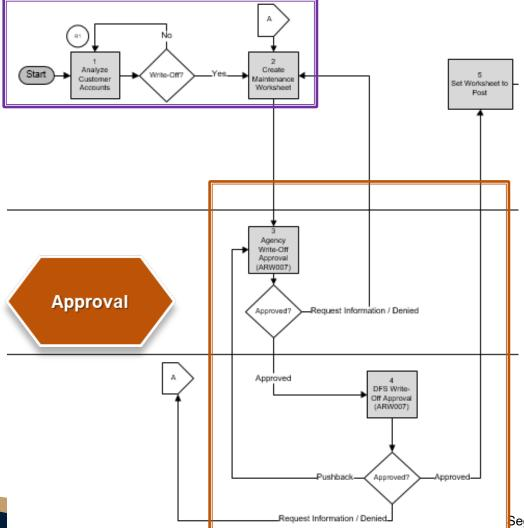
Enter and Maintain Receivables 60.1 Receivables Transaction Lifecycle - Write Off AR





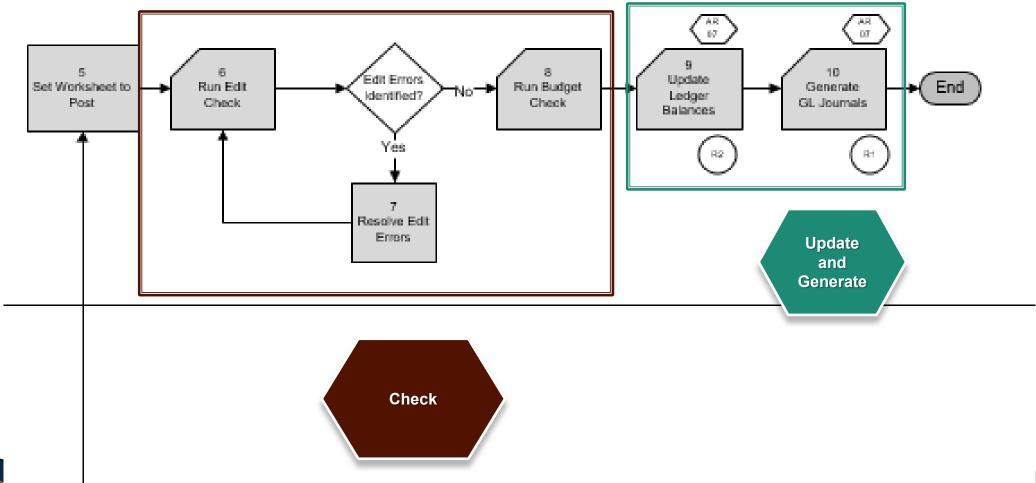
Receivables Transaction Lifecycle - Write Off AR

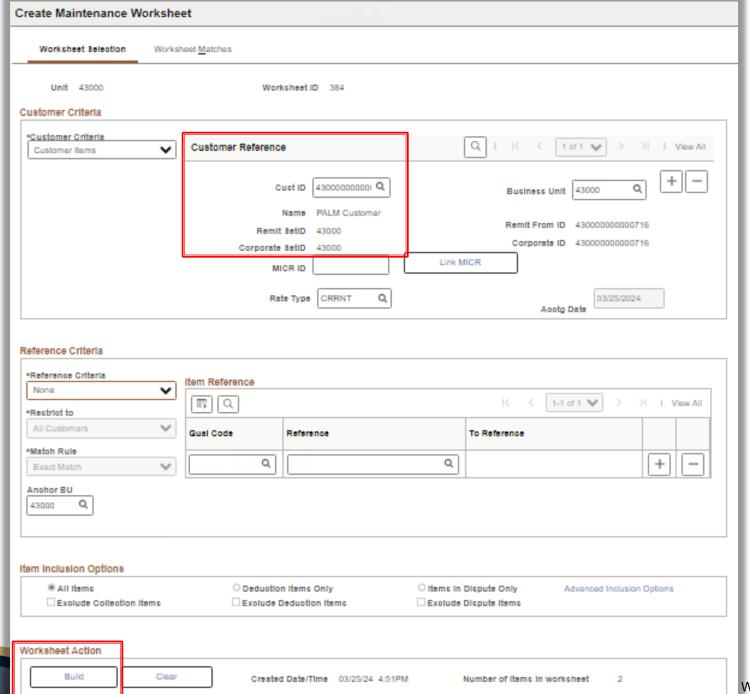
Create Maintenance Worksheet





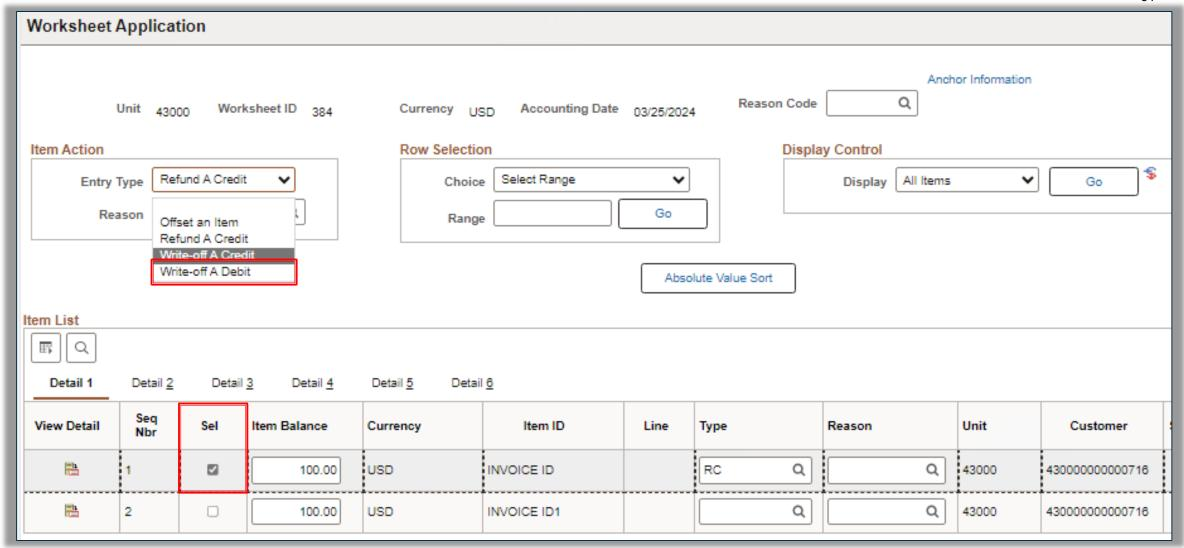
Receivables Transaction Lifecycle - Write Off AR



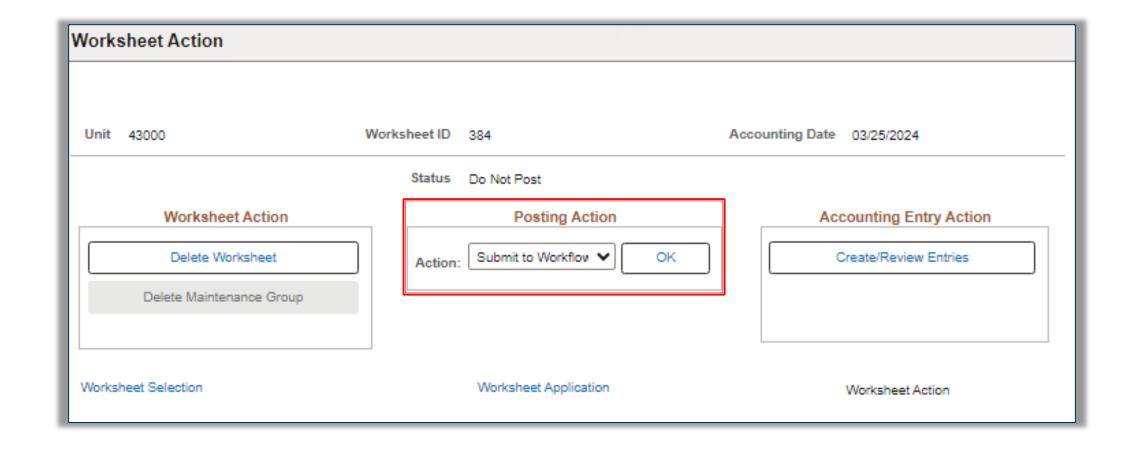














Enter and Maintain Receivables 60.1 Interfaces and Reports – Write-Off AR

- Key Interfaces
 - N/A
- Key Reports
 - ARR025 AR Data Report



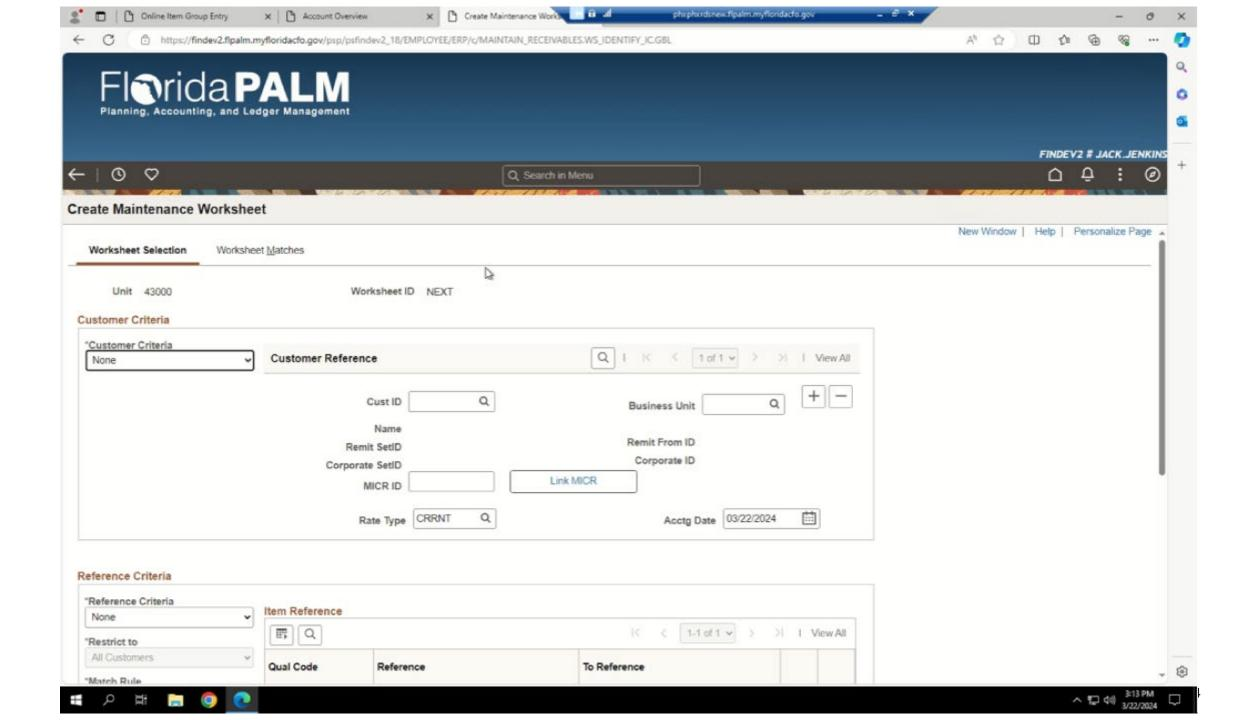




WRITE-OFF DEMO

CREATE A MAINTENANCE WORKSHEET DEMO

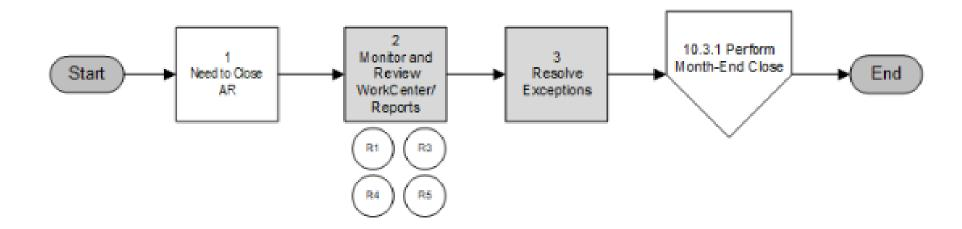








AR Period Close 60.1.4





Enter and Maintain Receivables 60.1 Interfaces and Reports – AR Period Close

- Key Interfaces
 - N/A
- Key Reports
 - ARR025 AR Data Report
 - ARR021 Unreconciled Deposits Report
 - KKR058 Budget and Cash Checking Exceptions Report







DEPOSIT AND APPLY RECEIPTS

60.2.2 AR DEPOSITS



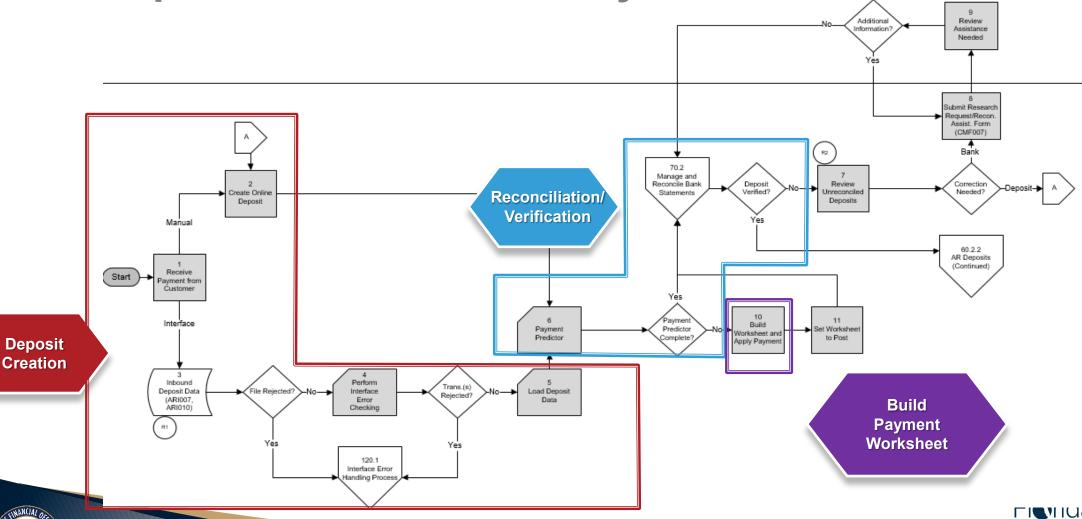
Deposit and Apply Receipts 60.2 AR Deposit Transaction Lifecycle



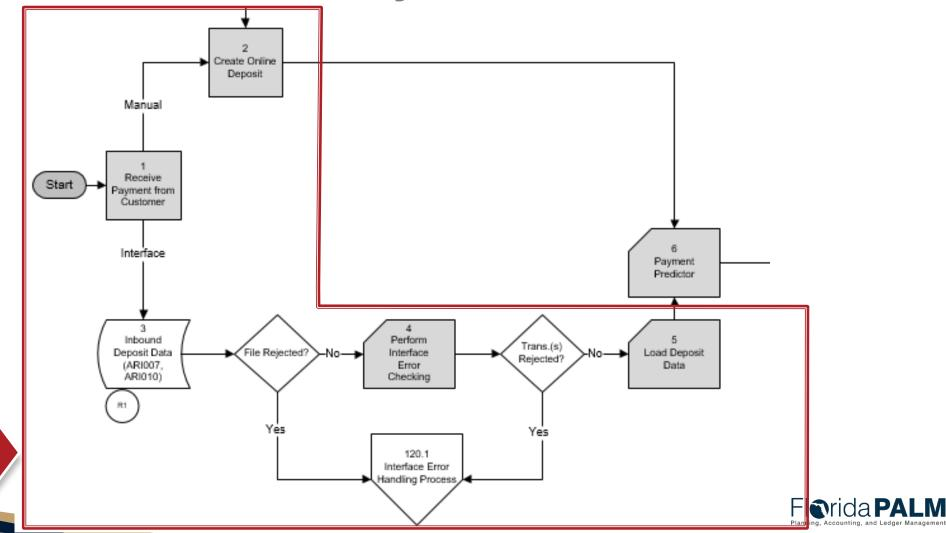


AR Deposit Transaction Lifecycle

Jimmy Patronis

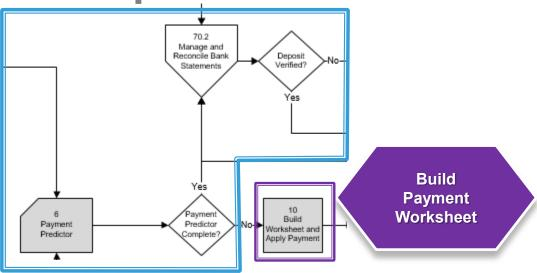


AR Deposit Transaction Lifecycle



Jimmy Patronis

AR Deposit Transaction Lifecycle



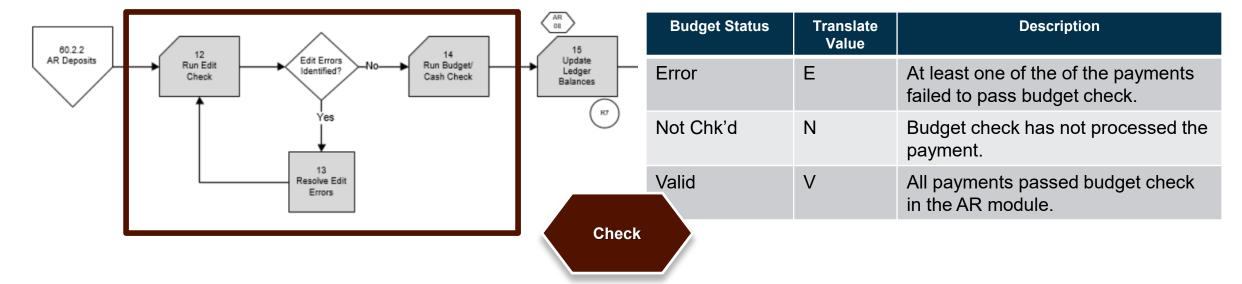
	Reconciliation Status	Translate Value	Description		
	Unreconciled	UNR	At least one payment within the deposit is unreconciled.		
	Reconciled	REC	All payments within the deposit have been reconciled to the bank statement.		
	Blank	(' ')	All payments within the deposit have been unposted.		



Verification Status	Translate Value	Description
Not Verified	N	Deposits that have not reconciled with the bank statement or deposits that have not been manually verified by DFS Treasury.
Verified	Y	Automated Verification - Deposits reconciled (either via automatic bank reconciliation or semi-manual reconciliation) to the previous day bank statement are automatically verified. Manual Verification - Deposits verified by DFS Treasury before receiving the bank statement file.



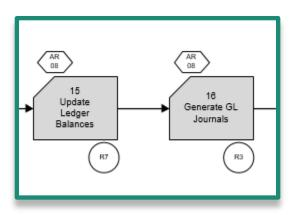
Deposit and Apply Receipts 60.2 AR Deposit Transaction Lifecycle



ChartField Combo Edit Status	Translate Value	Description			
Errors	E	At least one of the payments failed to pass edit check.			
Not Edited	N	Edit check has not processed the payment.			
Complete C		All payments passed edit check in the AR module.			



AR Deposit Transaction Lifecycle – Update & Generate





Distribution Status	Translate Value	Description
None	N	Entries are yet to be distributed to GL.
Distributed	D	Accounting entries are distributed (posted to GL). After GL Generator (JGEN) runs.







Interfaces and Reports

Deposit Structure – Direct Journal and AR Deposit

Deposit Control – Record Code 1 Direct Journal Flag - (Y) AR Deposit - Payment Predictor Flag (Y) Payment 1 Payment 2 Record Code 2 Record Code 2 **Customer Deposit Data Customer Deposit Data** (optional) Record Code 3 Record Code 3 Payment Distribution Item Deposit Data Line 1 Record Code 4 Record Code 5 Payment Distribution Line 2 Record Code 5





Interfaces and Reports AR Deposits

Key Interfaces

- ARI007 Inbound Deposit Data
- ARI010 Inbound Deposit Spreadsheet Upload
- ARI024 Outbound Deposit Data

Key Reports

- ARR021 Unreconciled Deposits Report
- CMR001 Agency Bank Deposit Extract Report
- ARR007 Deposit Report



ARI007 – Inbound Deposit Data

What information is

transmitted?

do I need this?

who runs?

When

should this interface file be sent?



run control parameters are used?



Agencies will interface direct journal payments and payments that are associated with open AR Items.



Once the deposit is recorded in Florida PALM, the deposit needs to be approved, verified, and distributed for the fund cash and revenue balances to be updated in Florida PALM.



Automatic Batch Scheduler



- Daily
- As needed (Ad hoc)



N/A





ARI010 – Inbound Deposit Spreadsheet Upload

What

information is transmitted?

Why

do I need this?

Who

runs?

When

should this interface file be sent?

Which

run control parameters are used?



The Spreadsheet Upload is used to add direct journal payments and payments that are associated with open AR Items.



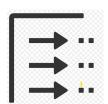
Once the deposit is recorded in Florida PALM, the deposit needs to be approved, verified, and distributed for the fund cash and revenue balances to be updated in Florida PALM.



Agency AR
 Deposit
 Spreadsheet
 Upload
 Processor



As needed (Ad hoc)



N/A



ARI024 – Outbound Deposit Data

What information is transmitted?

do I need this?

who runs?

When

should this interface file be sent?

Which

run control parameters are used?



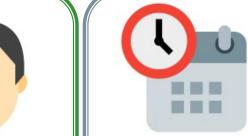
Provide agency business systems with all completed item and direct journal payment data.



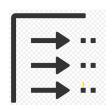
Keep agency business systems in synch with Florida PALM.



 Automatic Batch Scheduler



- Daily
- As needed (Ad hoc)



Business Unit





ARR021 – Unreconciled Deposit Report

What

information is available?



Displays
unreconciled bank
transactions and
system entry
deposits.

Why

do I need this report?



Provides a list of bank and deposit transactions that were unable to reconcile in Florida PALM.

Who

runs and uses this information?



- Agency AR Deposit Processor
- Agency AR
 Deposit
 Spreadsheet
 Upload
 Processor
- DFS CM Bank Reconciliation Processor

When

should I run this report?



- Daily
- As needed (Ad hoc)



report(s) were previously used?



N/A





ARR021 – Unreconciled Deposits Report

Key Considerations

- Includes the electronic deposit number as Reference ID for deposit entry and reconciliation purposes.
- The first set of data represents the unreconciled bank deposit transactions.
- The data below and to the right, contains the unreconciled system deposit transactions.

Parameter	Description	Required/Optional			
Deposit BU	Select specific BU's.	Required			
From/To Date	Select date range	Optional			
Bank ID	Select Bank ID from list	Optional			
Bank Account #	Select Bank Account # from list	Optional			
BAI Code	Select from BAI Code from list	Optional			
Bank Reference ID	Select Bank Reference ID – No Edit	Optional			
Bank Transaction Amount	Select Amount – No Edit	Optional			
Agency Deposit Number	Select Agency Deposit Number	Optional			
Deposit Type	Select Type – No Edit	Optional			
Deposit ID	Select Deposit ID – No Edit	Optional			



CMR001 - Agency Bank Deposit Extract Report

What

information is available?



do I need this report?



runs and uses this information?



should I run this report?



report(s) were previously used?



Subaccount deposit information from the bank statement file



To prepopulate the deposit spreadsheet to assist in recording deposits



- Agency AR Deposit Processor
- Agency AR
 Deposit
 Spreadsheet
 Upload Processor



Should be reviewed daily based on the frequency and volume of bank transaction activity



N/A



CMR001 – Agency Bank Deposit Extract Report

Key Considerations

- Report can be utilized to assist with populating the Inbound Deposit Spreadsheet Upload (ARI010)
- Report is to assist agencies with direct journal deposits or customer deposit entries in Florida PALM.

Parameter	Description	Required/Optional		
Bank Account Group	Field prompt.	Optional		
Bank	Field prompt.	Optional		
Bank Account	Field prompt.	Optional		
Bank Transaction From Date	Date format should be available to select the date.	Required		
Bank Transaction to Date	Date format should be available to select date.	Required		



ARR007 - Deposit Report

what information is available?

do I need this report?

runs and uses this information?

should I run this report?

which report(s) were previously used?



Deposit Report displays all deposit transaction that exist in Florida PALM.



This report is used to account for deposit transactions reconciled/unreconciled within Florida PALM, including additional addenda information provided by the bank for returned sitems.



- Agency AR Deposit Processor
- Agency AR Deposit Spreadsheet Upload Processor



Daily Ad hoc



N/A





ARR007 – Deposit Report

Key Considerations

- The Deposit Report will display all deposit transactions that exist in Florida PALM including the status.
- Additional fields for Financial Segment: New ChartFields, Supplier ID, Asset ID Reference, AR Item, and Customer.

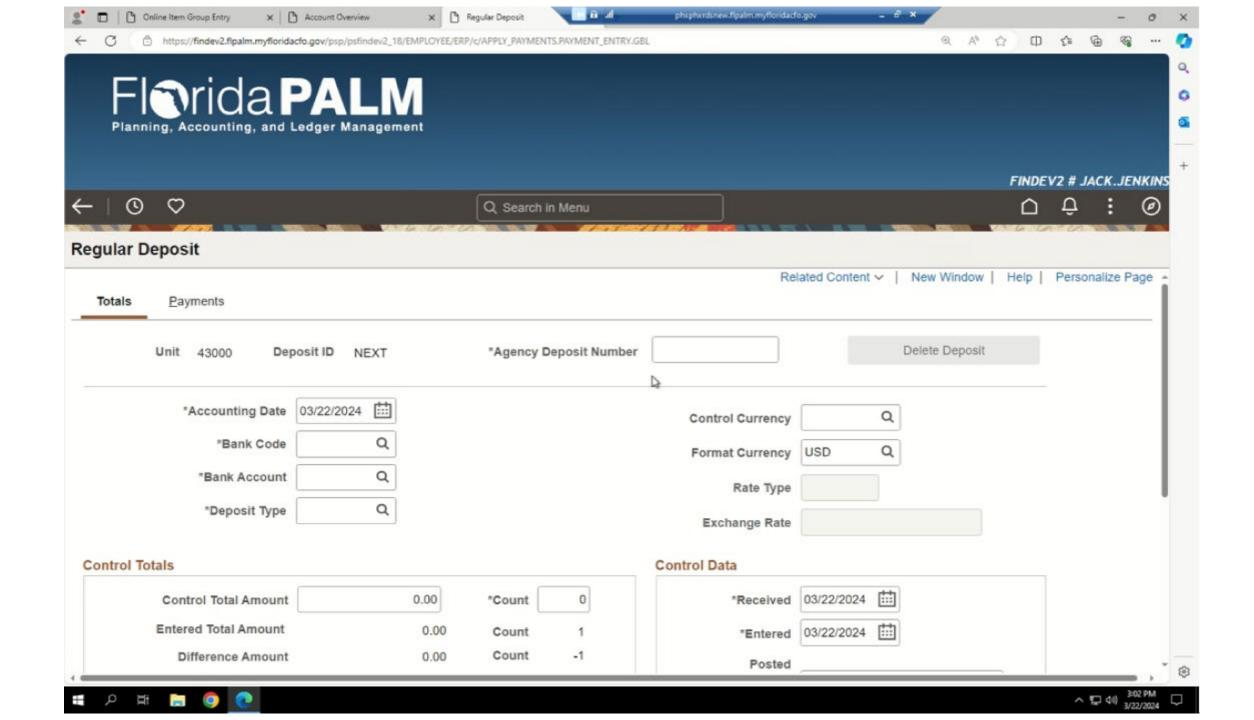
Parameter	Description	Required/Optional			
Business Unit	Field prompt. User can select specific BU's. % or actual value as per BU security	Required			
From/To Date	Select specific dates	Required			
Deposit ID	Select specific ID's	Optional			
Agency Deposit Number	Select specific numbers	Optional			
Bank Code	Select specific code	Optional			
Bank Account	Select specific bank account	Optional			
Deposit Type	Select specific deposit type	Optional			
Payment ID	Select specific Payment ID	Optional			



DEPOSIT AND APPLY RECEIPTS

CREATE AR DEPOSIT DEMO





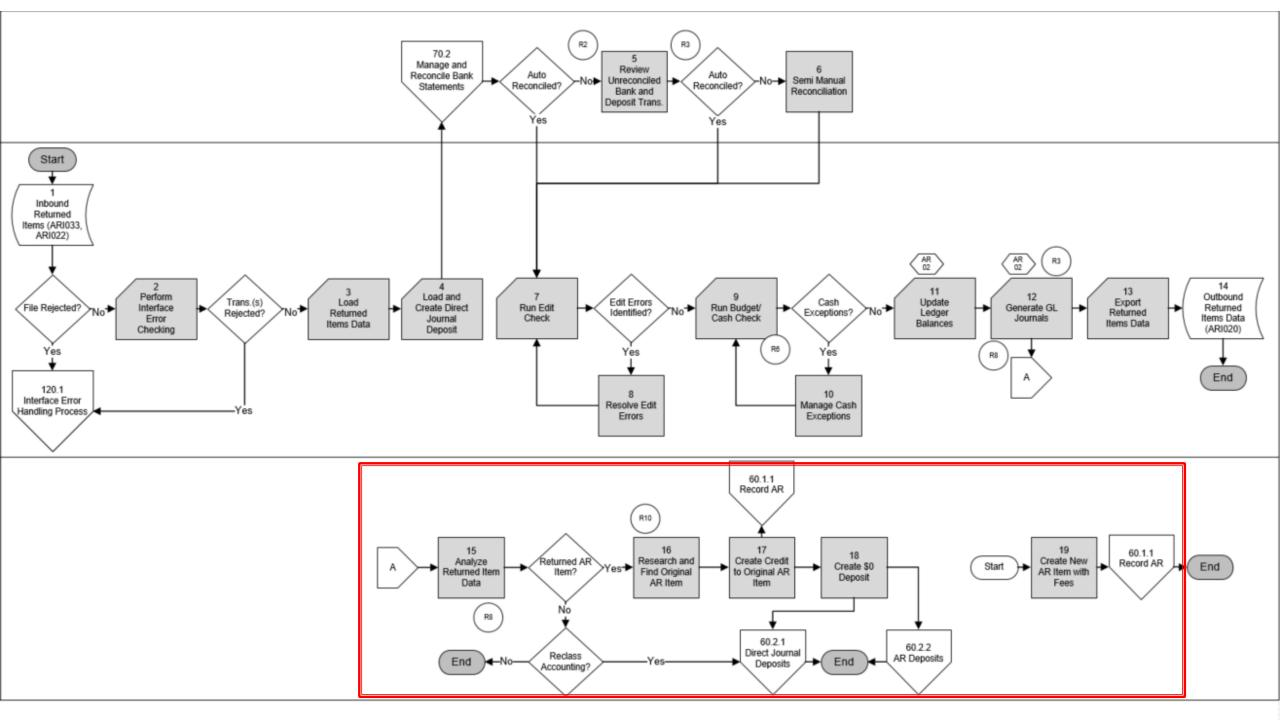




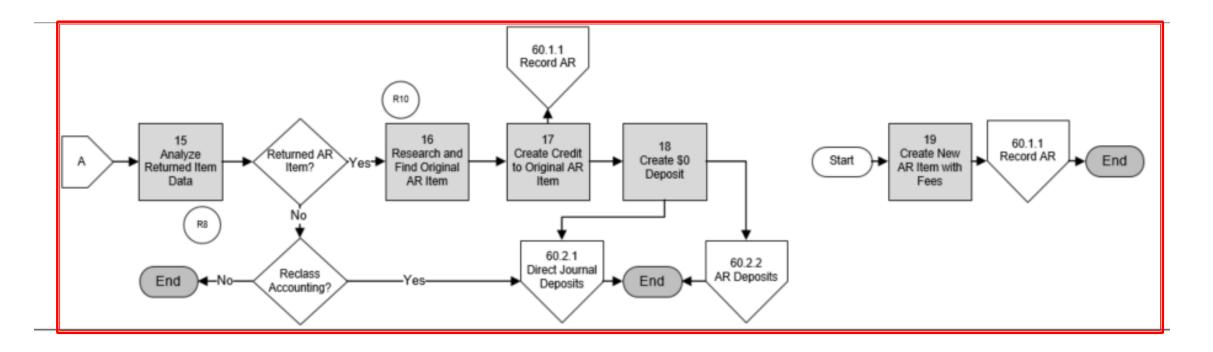
DEPOSIT AND APPLY RECEIPTS

RETURNED ITEMS 60.2.3





Returned Items 60.2.3





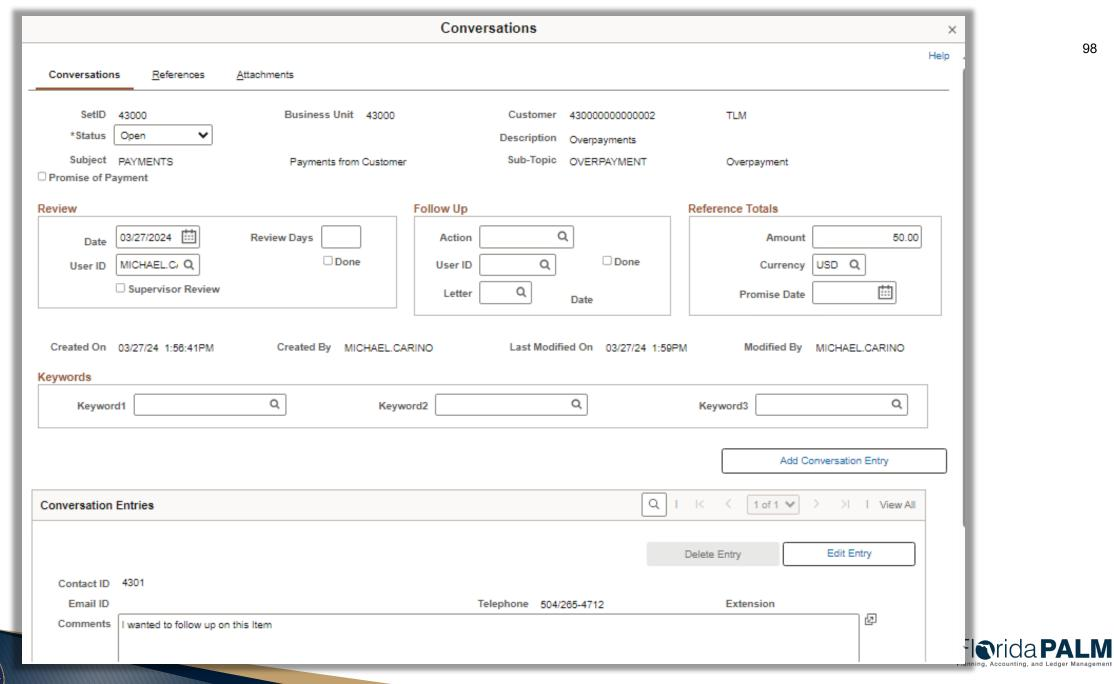




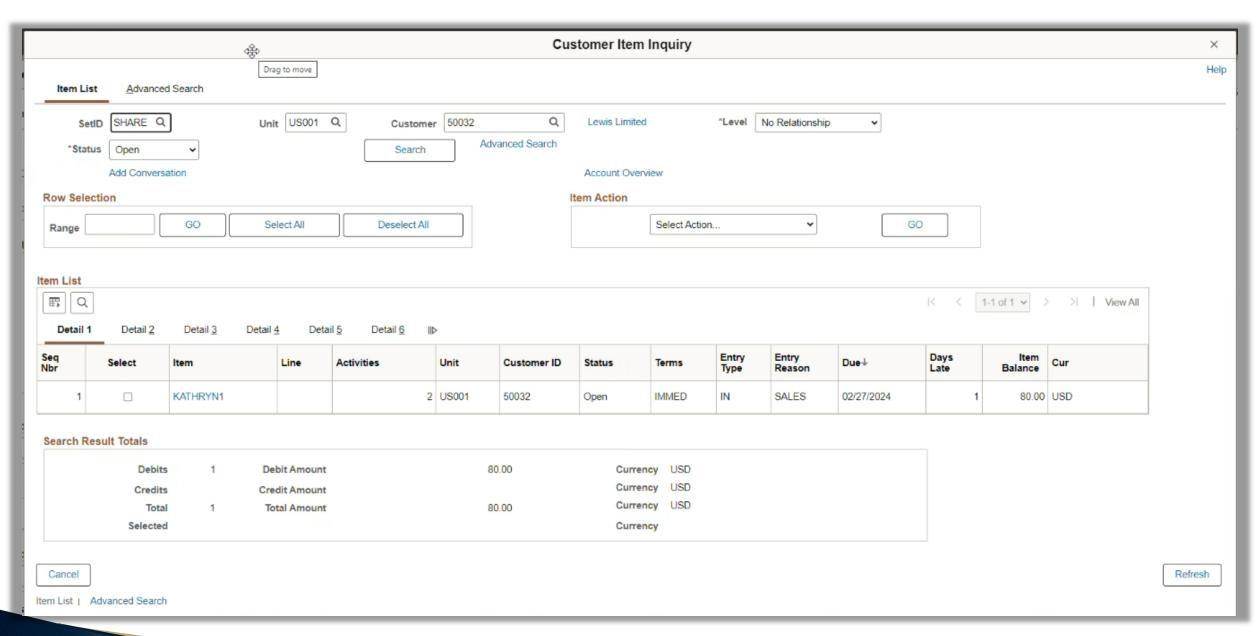
Tools

- Customer Conversation
- Customer Item Inquiry
- Account Overview
- Receivables WorkCenter





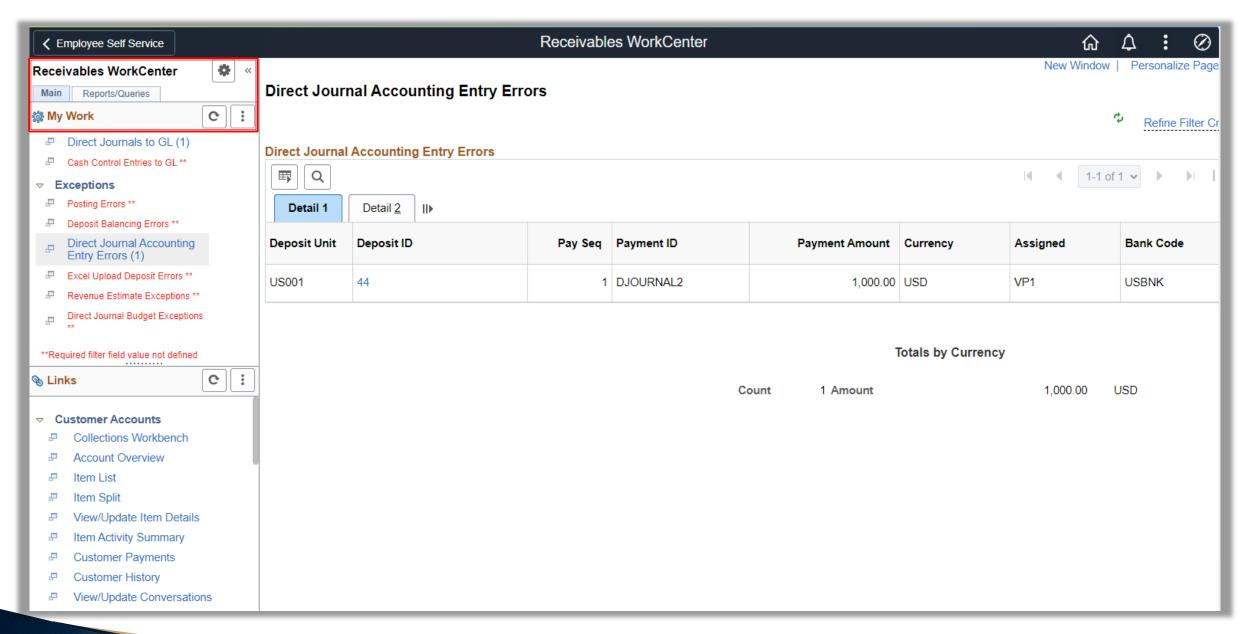






Account Overview Profile Customer Action Customer Trend 1 Customer Trend 2 Customer Trend 3 Balances Customer 50032 SetID SHARE Q Unit US001 Q Lewis Limited *Level No Relationship Search Add Conversation Most Recent Activity Item ID Date Currency Amount Item ID: KATHRYN1 02/27/2024 100.00 USD Payment: KATHRYNPAY1 02/27/2024 20.00 USD Count Amount Currency Pay History Days: 0.00 Credit Limit: 0.00 USD Balance: 80.00 USD Past Due: 80.00 USD Deductions: 0.00 USD 0 Disputed: 0.00 USD Doubtful: 0.00 USD Collections: 0.00 USD Supplier Balance: 0.00 USD Draft Amount: 0.00 USD High Balance YTD: 100.00 USD Sales YTD: 0.00 USD Last Year Sales: 0.00 USD Pay Balance by Credit Card View Adjusted Balance Aging ID Aged Date

aPALM
g, and Ledger Management





AGENCY CONFIGURATION WORKBOOK

CASH MANAGEMENT CRA DEFAULT ACCOUNTING TEMPLATE



Agencies with CRA Accounts

- Legislature
- JAC
- ▶ EOG
- ▶ DEP
- ▶ COM
- ▶ DLA
- ▶ DACS
- DFS

- ▶ FDOT
- DCF
- **▶** DOH
- APD
- ▶ AHCA
- ▶ FDLE
- HSMV
- **▶** DBPR

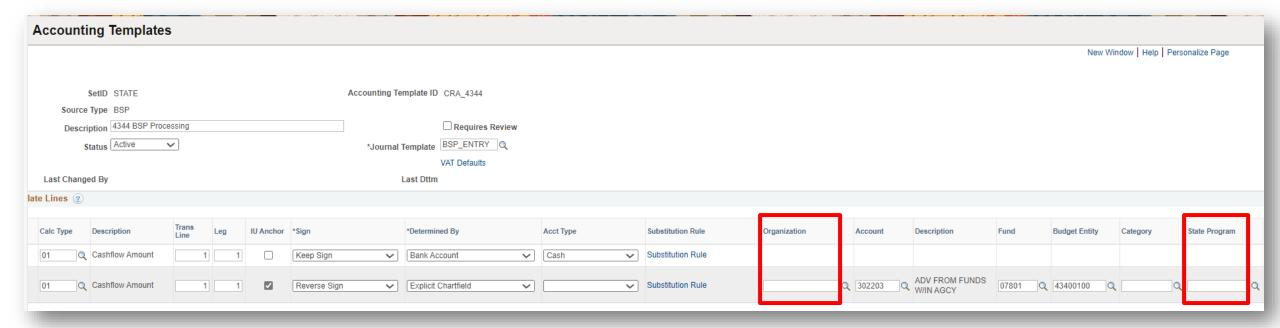


- Why are we collecting?
 - Organization and State Program ChartFields will be required on transactions in Florida PALM with the Financials Wave implementation.
- How it will be used?
 - The default CRA Accounting is used to create accounting entries systematically for CRA bank transactions.
- What are we asking you to do?
 - Determine the appropriate Organization and State Program values that should be defaulted for each CRA bank account.

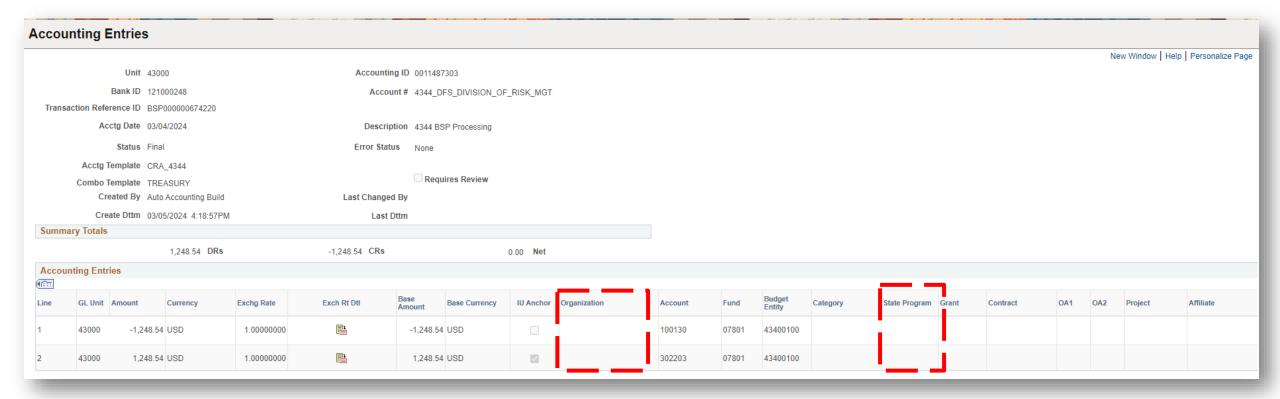


	CRA Default Accounting Configuration Values											
	Florida PALM Values											
Record Name	TRA_TMPL_HDR	TRA_TMPL_HDR	TRA_TMPL_HDR	TRA_TMPL_HD R	TRA_TMPL_HDR	BANK_ACCT_TBL	ETL	TRA_TMPL_DET	TRA_TMPL_DETL	TRA_TMPL_DETL	TRA_TMPL_DE TL	
Field Name	SetID	Accounting Template ID	Accounting Template Description	Source Type	Accounting Template Status	Bank Account Description	Organization	Account	Fund	Budget Entity	State Program	Configure Value
	SetID is a value used in Florida PALM to define setup data. It allows the sharing of common setup data across Business Units or specific to Business Unit.		Account Entry detailed description at Header level.	Identifies the source for accounting entries. B: Bank Statement Processing	Status as of the Accounting Template	Provides name for the Bank Account.	Organization ChartField tracks information according to a breakdown of your organization.	Provides functionality to capture detailed transactional data. Can be specified as a balance sheet account or operating account.	Segregates and captures specific activities or classifies certain objectives in accordance with special regulations, restrictions, or limitations.	Budget Entity ChartField represents organizations and/or functions to which appropriations are made and typically represents a program.	Stores Chart of Accounts information and provides the basic structure to segregate and categorize transactional and budget data.	Confugure Value Y or N
Required/Opt ional	Required	Required	Required	Required	Required	Optional	Required	Required	Optional	Optional	Required	
Field Type	Character	Character	Date	Character	Character	Character	Character	Character	Character	Character	Character	
Field Length	5	15	60	1	1	35	10	10	5	8	10	
	STATE	CRA_9999	9999 BSP Processing	В	A	9999_DEPT_OF_FINANCIAL_SERV		100999	99999	43010999		
	STATE	CRA_9999	9999 BSP Processing	В	A	9999_DFS_DIVISION_OF_RISK_MGT		1001999	99999	43400999		















CONTRACTS

FLAIR CONTRACT CONVERSION



Segment III Conversions Contracts (CTC001) – Overview

- Source:
 - FLAIR
- Bridge:
 - The legacy Contract Number will be recorded in Florida PALM

- Active Records:
 - Active/Open contracts
- Key Information:
 - Contract Dates, Amount, Status, FACTS indicator, ALN/CSFA



Contract Conversions

Only active contracts will be converted from FLAIR

```
03/27/2024 09:15:53
CII1
                  CONTRACT INFORMATION FILE - INQUIRY
CONTRACT D0922
                 FACTS CONTRACT Y UPDATE DATE 12/21/2023
                                                               STATUS A
SHORT TITLE TRAINING
LONG TITLE TRAINING FOR FIREFIGHTERS AND EMT
CFDA
CSFA
REC TYPE
            SEL
                   CONTRACT
Enter-PF1---PF2---PF3---PF4---PF5---PF6---PF7---PF8---PF9---PF10--PF11--PF12---
CONT
                  MINI MAIN RFRSH TOP
```





Segment III Conversions Contracts (CTC001) – Why Is It Important

- Transparency for State contracts
- Performance and Contract management
- Tracking









WRAP UP



Jimmy Patronis

CONTACT INFORMATION

CONTACT US

FLORIDAPALM@MYFLORIDACFO.COM

PROJECT WEBSITE

WWW.MYFLORIDACFO.COM/FLORIDAPALM/



